LJ STAR Merill look better

Lumiglas[®] Stainless Steel Luminaire, Series USL 13 & USL 33

For use with sight glass fittings

This super-compact sight port luminaire is applicable for combination view/sight port (single port version) or separate light and sight port (dual-port version) with sight glass styles as follows:

- Circular weld-on sight glass series DIN 28120 starting at DN 25
- Circular sight glass series ANSI Bolt-On starting at 2"
- Visual Flow Indicators starting at size 1/2"
- Circular weld-neck series MV starting at DN 50
- Sanitary clamp connection series MetaClamp[®] starting at 1"

Application:

Optimum for the illumination of bio-reactors, laboratory mixers, filters, boilers, tanks, agitators, separators, pipes and other sealed vessels in locations that are not potentially explosive.

Industries include pharmaceutical, biotech, food and chemical.

Protection:

Dust and waterjet tight to IP 65 per EN 60 529/ DIN VDE 0470, Part 1 and NEMA Types 4 & 4X.

Operating conditions:

Independent of the pressure/vacuum inside the vessel; Maximum allowable ambient temperature at the cable gland is $194^{\circ}F$ (90°C).

Under no circumstances must the Lumiglas lamp be used for sealing purposes in a vessel port in lieu of a sight port.

Electrical information:

The Lumiglas lamp comes equipped with a 3 meter connecting cable.

Operating Voltage:

 Without built-in push-button:

 12 V, 24 V, 120 V
 Halogen incandescent lamp, 20W

 2-pin socket G4

 With built-in push-button:

 12 V, 24 V, 120 V

 Halogen incandescent lamp 50W

 2-pin socket GY4 6.35

Transformers:

Transformers for 12 or 24 V secondary voltage available upon request.

Built-in momentary push-button on/off switch: Momentary switches or timers are required for 50-Watt luminaires.

Remote momentary push-button on/off switch:

Ideal when the light cannot be activate from the sight glass location. Incorporated into an IP65 abd NEMA 4, 4X enclosure. Please specify cable length.

Internal Timer:

Can be activated by a built-in or remote switch. Allows hands free operation without expensive wiring.

External Timer:


Mounted in a convenient location by the user, this IP65 & NEMA 4, 4X device allows hands free operation and longer bulb life.

Mounting bracket:


The mounting bracket for the lamp (pivoting hinge) is included with M6 bolt. Adapter flange for mounting series MV weld-neck type sight port can be ordered separately.

Sanitary clamp connection:

This light is available with a 1" through 4" sanitary clamp connection utilizing MetaClamp[®] technology. Specify a USL-33 light.



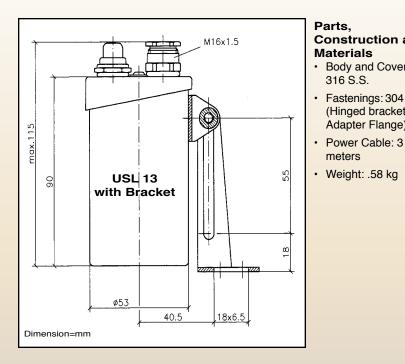
Series USL 13 with stainless steel mounting bracket

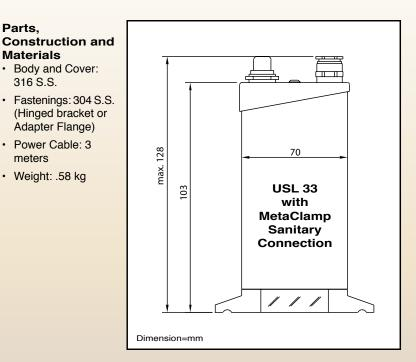


Series USL 33 with MetaClamp® Sanitary Clamp Connection

lumiglas

Dimensions for Lumiglas® Luminaire Stainless Steel Series USL13 & USL 33





Connection Data

S.S. Lumiglas Luminaire USL 13 & 33						Replacement Parts		
	Voltage/ Wattage	Push	USL 13 Part No.	USL 33 Part No.	Supply Voltage	Halogen Lamp		
ITEM	Options	Button				Socket	Туре	Part No.
1	(12 V) 20 W	Yes	1300-A1CIANON	3300-A1CINNON	12	GY6.35	12 V/20 W	BLB-L20-GYN
2	(12 V) 20 W	-	1300-A1CNANON	3300-A1CNNNON	12	GY6.35	12 V/20 W	BLB-L20-GYN
3	(24 V) 20 W	Yes	1300-B2CIANON	3300-B2CINNON	24	G4	24 V/20 W	BLB-H20-G4N
4	(24 V) 20 W	-	1300-B2CNANON	3300-B2CNNNON	24	G4	24 V/ 20 W	BLB-H20-G4N
5	(120 V) 20 W	Yes	1300-B3CIANON	3300-B3CINNON	120	BA15D	120 V/20 W	BLB-N20-BA15D
6	(120 V) 20 W	-	1300-B3CNANON	3300-B3CNNNON	120	BA15D	120 V/20 W	BLB-N20-BA15D
7	(12 V) 50 W	Yes	1300-A1FIANON	3300-A1FINNON	12	GY6.35	12 V/50 W	BLB-L50-GYN
8	(12 V) 50 W	-	1300-A1FNANON	3300-A1FNNNON	12	GY6.35	12 V/50 W	BLB-L50-GYN
9	(24 V) 50 W	Yes	1300-B2FIANON	3300-B2FINNON	24	GY6.35	24 V/50 W	BLB-H50-GYN
10	(24 V) 50 W	-	1300-B2FNANON	3300-B2FNNNON	24	GY6.35	24 V/50 W	BLB-H50-GYN
11	(120 V) 50 W	Yes	1300-B3FIANON	3300-B3FINNON	120	BA15D	120 V/50 W	BLB-N50-BA15D
12	(120 V) 50 W	-	1300-B3FNANON	3300-B3FNNNON	120	BA15D	120 V/50 W	BLB-N50-BA15D

Note: USL 13 & 33 lights are not furnished with built-in transformers

Luminaire Mounting

- Hinged Bracket
- 1", 1-1/2" Sanitary Connection
- 2" Sanitary Connection
- 3" Sanitary Connection
- 4" Sanitary Connection

Part No. 0527.008.00 (included) Part No. METACLAMP 1S33 (separate order) Part No. METACLAMP 2S33 (separate order) Part No. METACLAMP 3S33 (separate order) Part No. METACLAMP 4S33 (separate order)

Application Examples:



Series USL 13 with hinged bracket mounted onto a circular sight glass fitting series DIN 28120



Series USL 13 installed on a Series MV using Adapter Flange.

